
### **S4A INDUSTRIAL CO.,LIMITED**



Access Control Board Software enV6.8.7



### What is Access Control?

Access control is focussed on controlling who has access, e.g. to an office or facility. This is typically achieved by restricting access by certain types of groups or access levels. With access control visitors, employees, executives, freelancers or employees can easily and securely access.

There are different fields of access control such as network access control, web-server access control and standalone access control. Unlike open access, access control provides control and security to address security and convenience to keep your business running securely.

### Specifications

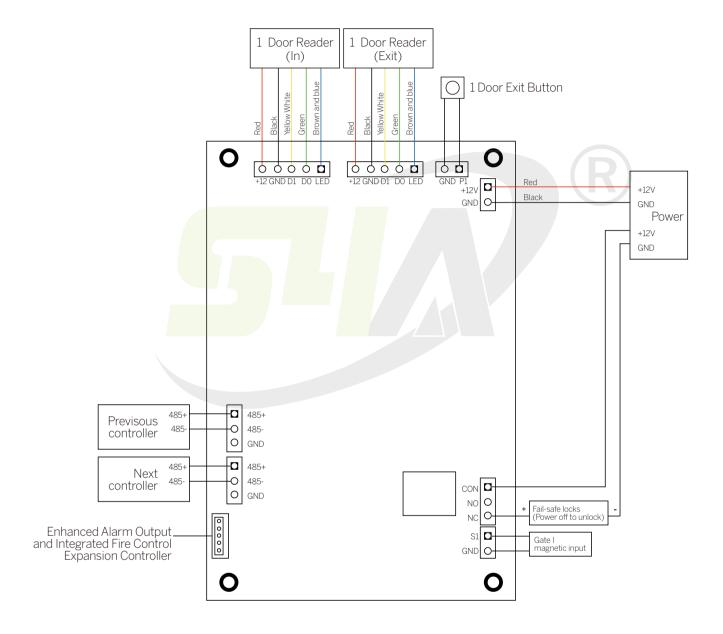
Parameter	Single Door Control Panel	Multi Door (2) Control Panel	Multi Door (4) Control Panel
Model#	ACB-R01	ACB-R02	ACB-R04
Communication	TCP/IP 10M/100M adaptive	TCP/IP 10M/100M adaptive	TCP/IP 10M/100M adaptive
Description	Control 1 door, get in and out door by swiping card, or get in by swiping card and get out door by button	Control 2 doors, get in and out door by swiping card, or get in by swiping card and get out door by button	Control 4 doors, get in the door by swiping card, and get out door by button
Size of PCB board	160mm*106mm	160mm*106mm	218mm*106mm
Size of Case	273mm*228mm*65mm		
Power Supply	12VDC 4-7A		
Power Consumption of Circuit Board	Less than 100mA		
Input Format of Reader	Wiegand 26 (All card reader with compatible protocol, such as Motorola ,HID,EM,Mifare one etc)		
Quantity of Readers	2 pcs	4 pcs	4 pcs
Door Controled	1 door	2 doors	4 doors
Door opening time extending setting	1-600 seconds(adjustable)		
Max q' ty of controller	No limit		

Operation Temperature	-40°C ~70°C			
Operation Humidity	10-90 % RH, No Condensation			
Q' ty of users	20,000 Users			
Q ' ty of Event Buffers (offline)	100,000 event buffers			
Power interruption protection measure	High Speed Memory, Records never lose			
Max Distance from Reader to Controller	100m (suggestion distance 80m)			
Max Distance between Controllers	TCP/IP: Depends on net coverage area			
Package included	PCB board, software, manual, certificate. carton			
Alarm for long time door open, ilegal break in, intimidate	Yes			
Fire and alarm linkage	If no connection with the expansion board, only has software interface alarm, and drive the computer speaker. If connected with expansion board, is able to alarm by hardware, if connected with strengthened expansion board, then is able to Security alarm, Model is ACB-EA05			
Complsive open and close door at long time	Yes			
Open door in remote distance		Yes		
Inter block	No	Yes	Yes	
Anti pass back and tail	Yes	Yes	Yes	
Multi-card open door		Yes		
Open long time at specified time		Yes		
Electronic map	Yes			
Urgency locking	Yes			
First card unlocking	Yes			
Unlock based on internal and external validation		Yes		
Keypad (card+passwor, supper password)		Yes		

## Powerful function for ACB board software



### Wiring diagram for ACB-R01 Single door Access Control Board



#### Wiring standard

(Even the connection distance is very short, it must be implemented according to the following requirement

#### +220V AC Power cable:

The-wire power supply, the cross-sectional area 1.0mm or more. It's required that power supply must be grounded to prevent from power interference

#### +The line of electric lock to controller:

It's recomended to use two-wire power line, the cross-sectional area 1.0mm<sup>2</sup> or more. If the distance over 50 meters, it's considered to use thicker line or multiple paraller

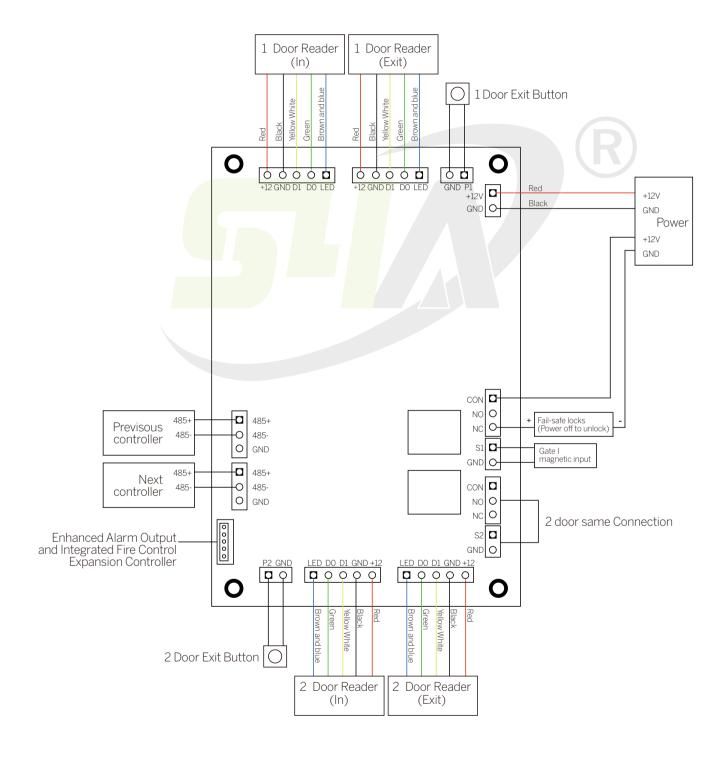
#### +TCP/IP Communication Line:

Network cable

#### +The card reader, door sensor and button line:

Can use network cable or others

# Wiring diagram for ACB-R02 Multi door Access Control Board



# Wiring diagram for ACB-R04 Multi door Access Control Board

